BUILDING ENTERPRISE FUND ADVISORY COMMITTEE

August 21, 2019

FINANCIAL REPORT

BUILDING ENTERPRISE FUND

FIRE PREVENTION FUND

FIRE PREVENTION

	Fiscal Year 2018	Fiscal Year 2019
Revenue		
Annual Renewable Permits	\$937,42	25 \$ 967,258
Temporary Permits	\$2,265,05	56 \$ 2,264,456
New Construction Permits	\$2,523,75	53 \$ 2,362,687
Other	\$708,15	51 \$ 1,250,118
Fire Service District Fund Transfer	\$5,200,00	00 \$ 5,200,000
Total Revenue	\$11,634,38	85 12,044,519

Expenses

Total Expenses	\$10,619,201	\$10,371,591
Depreciation	\$37,098 \$	66,943
Services and Supply Expenses	\$1,258,915 \$	1,294,880
Benefits	\$2,643,628 \$	2,548,026
Salaries	\$6,679,560 \$	6,461,740

Income (Loss)	\$1,015,184	\$1,672,928

CAPITAL IMPROVEMENTS

CAPITAL IMPROVEMENTS 2019

BEFAC is being requested to approve the use on the Capital Funds allocations from the Building Enterprise Fund for the following Capital Projects:

Cellular Phone Charging Station (in Customer Lobby)\$11,553TV & Cable Installations (Offices 1100, 1207 and 1208)\$19,016

CAPITAL IMPROVEMENTS 2019 Updates

The following capital projects were previously approved by BEFAC, have been funded and forwarded to RPM for execution.

Records\Engineering Reconfiguration	\$65,243
PAC Counter Modifications	\$34,669
Plan Intake Office Const.	\$340,403
Fire Prevention Consolidation	\$289,796

The following capital purchases were previously approved by BEFAC, have been funded and forwarded to Automotive for execution.

Vehicles

4 F150 Trucks	\$128,000
27 Equinox	\$621,000
1 Ford Transit Connect Van	\$32,000

CAPITAL IMPROVEMENTS 2019 (con't)

The following capital projects were previously approved by BEFAC, yet no action has been taken yet to execute.

Exterior Signage Update	\$78,123
Furniture Replacement	\$250,000
Water Bottle Filling Stations	\$96,147

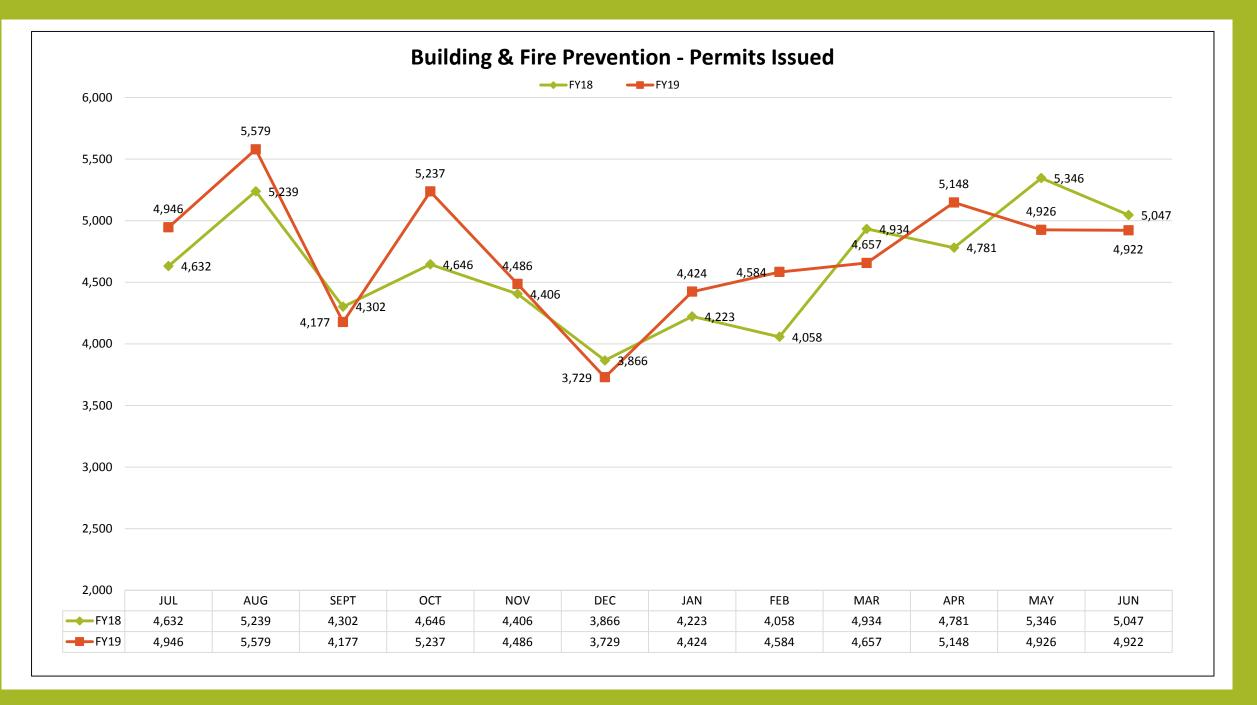
CAPITAL IMPROVEMENTS 2019 (con't)

The following capital projects were held by BEFAC pending better explanation of the project estimate and benefit to the Department. Schematic designs and revised estimates are being prepared by RPM.

East Employee Bathroom Exterior Entry Vestibules \$651,664 \$582,500

PERFORMANCE DATA

PERMITS ISSUED



Fiscal Year Comparison 2018-2019

	JUL	AUG	SEPT	ОСТ	NOV	DEC	JAN	FEB	MAR	APR	MAY	JUN	YTD
FY18	4,632	5,239	4,302	4,646	4,406	3,866	4,223	4,058	4,934	4,781	5,346	5,047	55,480
FY19	4,946	5,579	4,177	5,237	4,486	3,729	4,424	4,584	4,657	5,148	4,926	4,922	56,815
57,000										56,815			
										50,815	,		
56,500													
56,000													
55,500			55,480										
55,000													
54,500													
YTD			FY18 55,480							FY19 56,815	;		

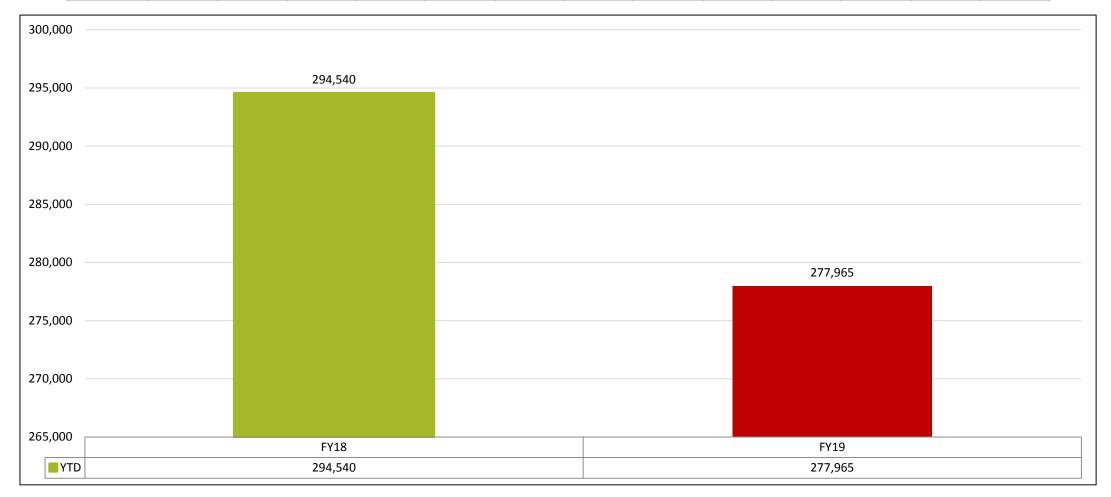
INSPECTIONS

Building & Fire Prevention - Completed Inspections

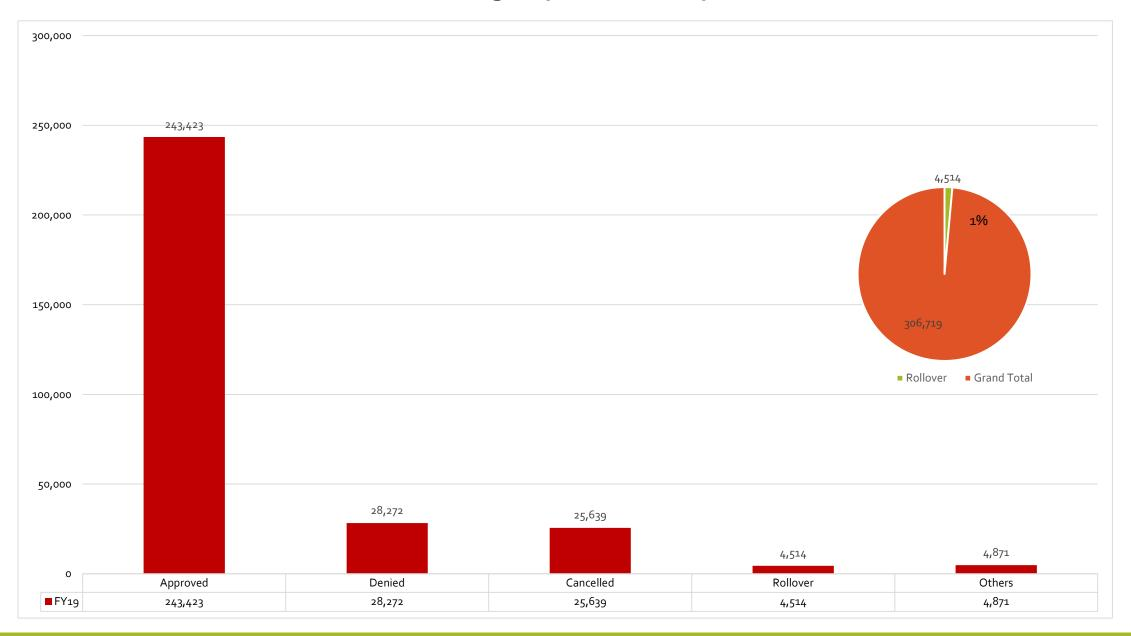


Fiscal Year Comparison 2018-2019

_		JUL	AUG	SEPT	ОСТ	NOV	DEC	JAN	FEB	MAR	APR	MAY	JUN	YTD
	FY18	22,626	26,980	26,459	25,020	22,778	27,768	22,870	21,398	24,830	23,942	25,426	24,443	294,540
	FY19	23,689	25,729	21,795	26,588	23,249	22,133	23,008	20,788	23,326	22,801	23,779	21,080	277,965

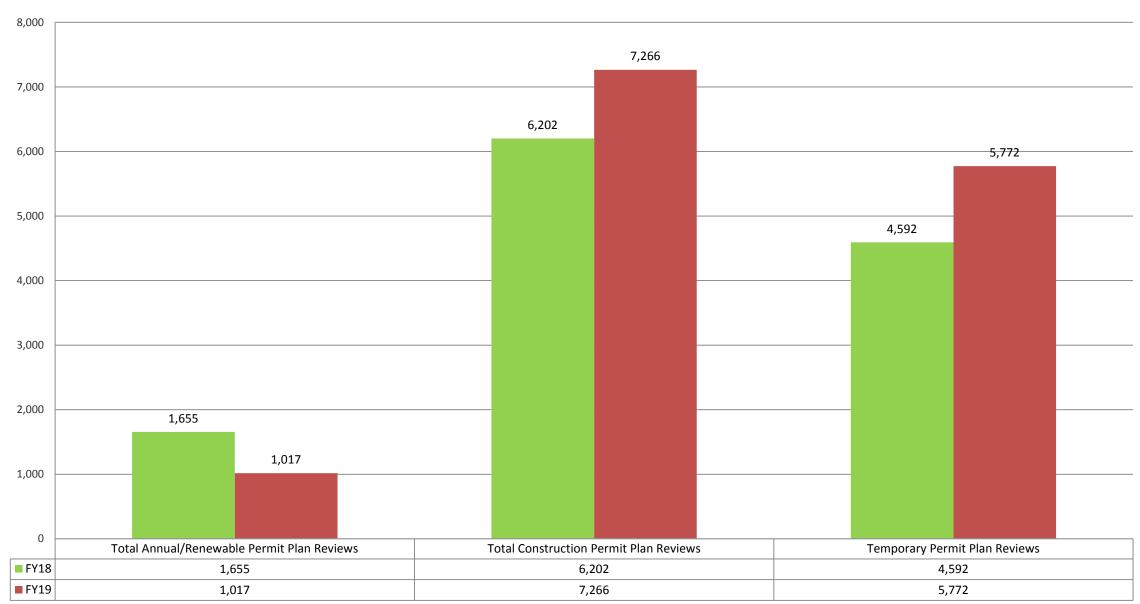


Building Inspector Activity



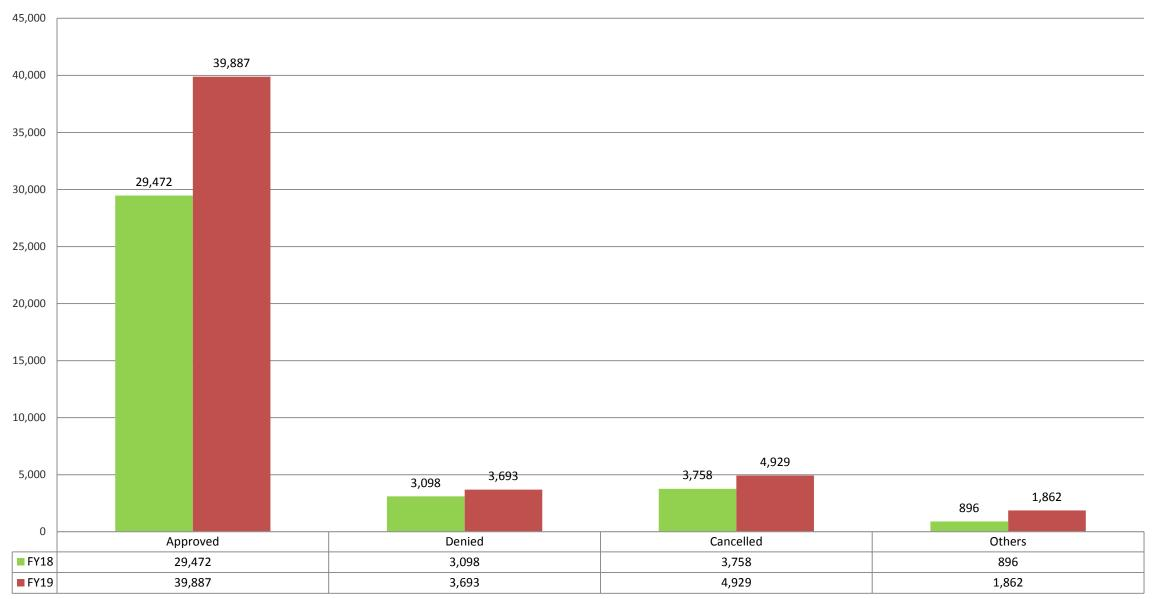
FIRE PREVENTION PLAN REVIEW

FIRE PREVENTION PLAN REVIEW



FIRE PREVENTION INSPECTOR ACTIVITY

FIRE PREVENTION INSPECTOR ACTIVITY



STAFFING UPDATE

BUILDING KEY VACANCIES

- Manager Plans Examination
- Assistant Fire Chief
- Fire Protection Engineer
- Building Plans Exam Specialist (3)
- Supervising Building Inspector (2)
- Senior Building Inspector (2)
- Senior/Architect Engineer (3)
- Assistant Fire Chief
- Fire Plans Checker (2)
- Fire Inspector (2)

ECONOMIC OUTLOOK

From BEFAC Members